



DF 252

Continuous gas velocity – Measurements of flue gas and air streamings

Flow rate measurement using the dynamic pressure measurement principle



DF 252

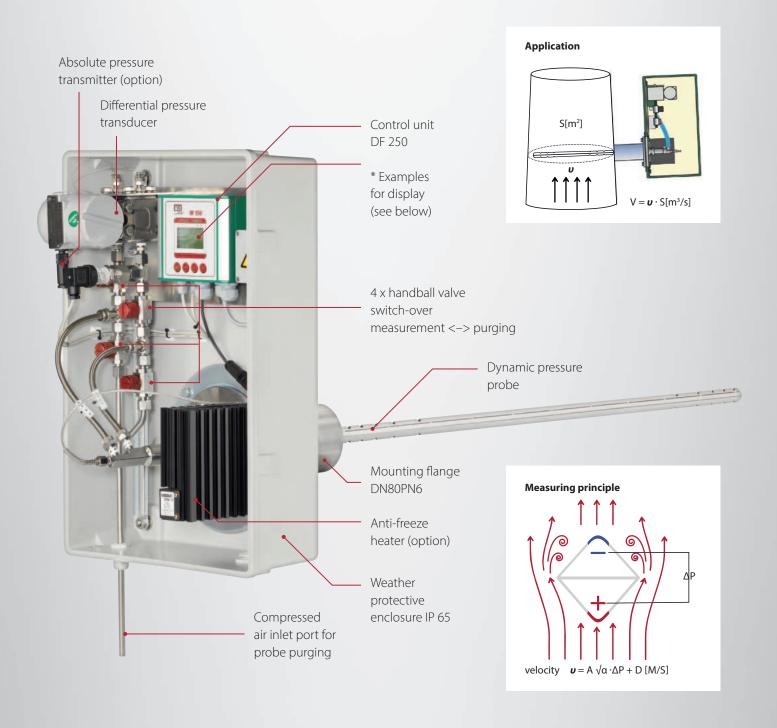
Continuous measurement of flow velocity of flue gas and air streamings

For the operation of a facility with streaming gases (e.g. flue gas, air, etc.) the continuous registration of the exhaust gas velocity respectively the flow as well as the temperature are often of substantial importance. In case of continuous emission measurements the mass of pollutants has to be disclosed additionally (mass flow [kg/h]). The flow measuring device DF 252 is a measuring system for the continuous registration of gas-, air velocity and temperature of gas flows in pipelines. Moreover it is possible to display the flow in operational or norm state. The use of the back-pressure and Pt100-measuring principle guarantees a device simply to install and handle with the smallest possible influence of the velocity profile.

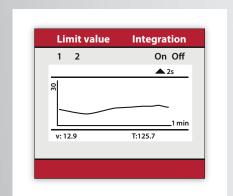
Advantages of the system:

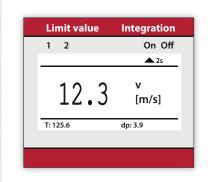
- Compact system of probe and control device, therefore easy installation
- On-site diagnosis of the facility's state due to a graphical display with high resolution showing on-line diagram.
- Display of flow in norm state (i.n.) or operating state (i.o.) possible
- Display options in mbar, m/s, m³/h i.o. or m³/h i.n. as well as °C
- Display of absolute pressure in mbar optionally possible
- Simple installation with DN80PN6 flange for welding
- Low maintenance, handball valves for probe back-purging

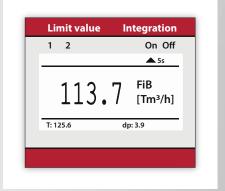




* Examples for display







Graphic mode Text mode Text mode

DF 252

Technical data

Enclosure	Compact device, control unit is integrated with the probe head (no extra control panel necessary, anti-freeze heater (option)	
Protection class	IP 65 (fibre glass enclosure)	
Dimensions (H x W x D)	440 x 640 x 1.040 mm (incl. probe 500 mm)	
Weight	approx. 25 kg	
Probe	Dynamic pressure probe with integrated Pt100 temperature sensor 500 mm up to 2.000 mm length, stainless steel	
Flange	DN80PN6	
Control unit	Dot-Matrix-display with graphic diagram, 4 keys for parameterisation and operation	
Measuring ranges	Velocity Flow i.o.: Flow i.n.: (1 Tm ³ /h = 1.000 m ³ /h, 1.000 Tm ³ /h = 1.000.000 m ³ /h) Temperature: Differential pressure: Abs. pressure (optional)	3 30 m/s 01.000 Tm³/h 01.000 Tm³/h 0 300/600 °C 0 10 hPa (mbar) 800 1.200 hPa (mbar)
Media temperature	max. 280 °C (higher temperatures on request) min. +5 °K above dewpoint	
Ambient temperature	−20 +50 °C (heater required for temperature below freezing)	
Flow velocity	from approx. 3 30 m/s	
Analogue signals	3 x 4 20 mA (can be chosen between: velocity, flow rate, differential pressure, temperature or absolute pressure)	
Digital signals	failure, limit value 1 and 2, potential free relay contacts	
Power supply	110 230 VAC / 50 60 Hz, 15 W, 500 W with anti-freeze heater	

MRU – Competence in gas analysis. For over 35 years.



MRU · Messgeraete fuer Rauchgase und Umweltschutz GmbH

Fuchshalde 8 + 12 74172 Neckarsulm-Obereisesheim Phone +49 7132 99620 · Fax +49 7132 996220 info@mru.de · www.mru.eu MRU representative: